





- Painted Steel Liner
- Clear Glass Media
- Adjustable LED Lighting



- Fluted Liner
- Glass Media
- Glass Bezel



- Infinity Glass Liner
- Glass Media
- Glass Bezel





- Painted Steel Liner
- Glass Bezel
- Shale
- Traditional Log Set



- Fluted Liner
- Steel Bezel
- Shale
- Traditional Log Set



- Infinity Glass Liner
- Glass Bezel
- Shale
- Traditional Log Set





- Painted Steel Liner
- Glass Bezel
- Driftwood Log Set



- Fluted Liner
- Steel Bezel
- Driftwood Log Set



- Infinity Glass Liner
- Glass Bezel
- Driftwood Log Set





- Painted Steel Liner
- Clear Glass Media
- Adjustable LED Lighting




- Fluted Liner
- Glass Media
- Glass Bezel



- Infinity Glass Liner
- Glass Media
- Glass Bezel







- Painted Steel Liner
- Glass Bezel
- Shale
- Traditional Log Set



- Fluted Liner
- Steel Bezel
- Shale
- Traditional Log Set



- Infinity Glass Liner
- Glass Bezel
- Shale
- Traditional Log Set





- Painted Steel Liner
- Vermiculite
- Glass Bezel



- Fluted Liner
- Vermiculite
- Glass Bezel



- Infinity Glass Liner
- Vermiculite
- Glass Bezels





- Painted Steel Liner
- Glass Bezel
- Driftwood Log Set



- Fluted Liner
- Glass Bezel
- Driftwood Log Set



- Infinity Glass Liner
- Glass Bezel
- Driftwood Log Set





- Painted Steel Liner
- Vermiculite
- Glass Bezel



- Fluted Liner
- Vermiculite
- Glass Bezel



- Infinity Glass Liner
- Vermiculite
- Glass Bezel





Infinity Glass Liner Glass Bezel

Traditional Log Se

Glass Size: FRONT: 19"h x 70"w

Viewing Size: FRONT: 17"h x 70"w

SCREENED EDITION

- Painted Steel Liner
- Glass Bezel
- Traditional Log Set



- Fluted Liner
- Glass Bezel
- Shale
- Traditional Log Set



- Infinity Glass Liner
- Glass Bezel
- Traditional Log Set





- Painted Steel Liner
- Adjustable LED Lighting
- Clear Glass Media



- Fluted Liner
- Steel Bezel
- Vermiculite



- Infinity Glass Liner
- Black Glass Media





- Painted Steel Liner
- Glass Bezel
- Driftwood Log Set



- Fluted Liner
- Steel Bezel
- Driftwood Log Set



- Infinity Glass Liner
- Glass Bezel
- Driftwood Log Set





- Painted Steel Liner
- Adjustable LED Lighting
- Clear Glass Media

- Fluted Liner
- Steel Bezel
- Vermiculite

- Infinity Glass Liner
- Black Glass Media







# THE URBANA ADVANTAGE U30 | U50 | U70



### **COOL WALL**

Fireplaces can be framed in with combustible materials such as drywall, veneer, shiplap, etc.



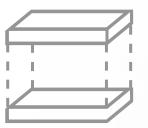
### **TOP FIREBOX LIGHTING**

Adjustable top lights come standard on all Urbana fireplaces and are controlled via an included



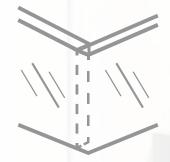
### **3D STAINLESS STEEL BURNER**

A stunning new three dimensional fireplace design that adds a "wow" factor to your flame.



#### NO STEEL PILLARS

Don't like steel bars? Urbana fireplaces are available with a transparent glassto-glass construction that lets you enjoy the fire from any angle.



### INVISISEAL SYSTEM Patent Pending

The interior glass panes seal to each other using our proprietary Invisiseal System. Invisiseal uses formed silicone for a no-mess, airtight and re-usable glass seal.



Our Cool Surface System helps channel rising heat within the chase, protecting wall mounted valuables such as paintings or HDTVs.

**COOL SURFACE SYSTEM** 



### DOUBLE GLASS OR SCREEN

Urbana fireplaces use either a second layer of glass for hot surface protection or alternatively a single layer combined with an invisimesh safety screen.



### FIREBOX MEDIA

A large selection of burner media and firebox liners give Urbana units plenty of variation in their flame presentation.



# BAY FIREPLACE

By design, all Urbana units are built to be installed as a Bay Fireplace.

These bay units are available with either a second layer of glass for hot surface protection or a removable safety screen. Thier modern aesthetic and innovative presentaion make bay fireplaces a perfect centerpiece for your home.







## FLOATING INSTALLATION

The U30 unit can be installed as a floating design using the Floating Installation Kit. This installation kit gives you more creative freedom with your fireplace to suit your unique vision. This suspended design is built to be a focal point within your home, while providing the cozy and homelike atmosphere that you expect from your hearth product.



# URBANA INSTALL STYLES

A three-dimensional fireplace creates further design opportunities that fit your project. An
Urbana Fireplace removes the design barriers of a classic mantel and allows you to create the
perfect framing style that fits your vision. Here are some of the many design ideas that you can
achieve with your U Series Fireplace.













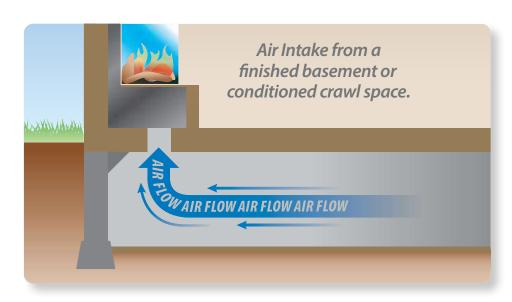






# U30 | U50 | U70 VENTING SOLUTIONS

Every Urbana fireplace is designed with our COOL SURFACE SYSTEM which allows air coming into the fireplace to be heated and rise up safely within the chase, protecting wall mounted valuables from unsafe temperatures. This gives you the freedom to decorate your room without the worry of heat damage over the long term. Rising heat exits the top of an open chase; however, we have additional venting options if you wish to frame the chase all the way up to the ceiling.



### HIDDEN INTAKE CONSTRUCTION — URBANA EXCLUSIVE

Where approved by local codes and the building's HVAC supplier, the chase intake air may be supplied from a basement or conditioned crawl space below if no visible open area is desired at the bottom of the chase.



### **SHADOW LINE**

Fans pull air into the unit through a gap beneath the fireplace's "plinth" or "lower construction".




### **FLOOR VENTS**

The "plinth" or "lower construction" is finished to the floor and optional floor vents are installed on the left and right sides to allow for air intake.




### **TOP SHADOW LINE**

The chase is constructed leaving an open gap at the ceiling allowing rising heat to freely enter the room.



### FORWARD FACING VENT

Optionally, you can channel the rising heat through a forward facing vent with a paintable bezel.



### SIDE VENTS

Side vents are also available and operate by exiting hot air out the left and right sides of the chase.



# Aesthetic Features U30 - U50 - U70

**Fluted Liner** 




**Painted Steel Liner** 



Infinity Black Glass Liner









Bezel - Black Glass





**Traditional Log Set** 



**Driftwood Log Set** 



Glass Media



**River Rock Set** 



Adjustable LED Lighting







Introducing the U37 and U44 traditional gas fireplaces. These models feature clean, contemporary aesthetics and a wide variety of options allowing you to truly personalize the centerpiece of your room. Offered in a well-known square or eye-catching arched configuration, the U37/U44 can be customized to fit any design. Pair the unit with a traditional log set or a modern glass configuration. No matter what you are looking for, the U37/U44 delivers.





- Traditional Log Set
- Black Enameled Steel Liner



- Black Glass Media
- Black Enameled Steel Liner



- Driftwood Log Set
- Black Enameled Steel Liner



- River Rock Set w/Twigs
- Black Enameled Steel Liner









- Birch Log Set
- Ledgestone Liner



- Traditional Log Set
- Herringbone Liner (Sandstone)



- Birch Log Set
- Herringbone Liner (Umber)







- Traditional Log Set
- Rustic Brick Liner



- Birch Log Set
- Rustic Brick Liner



- Traditional Log Set
- Painted Black Steel Liner



- Birch Log Set
- Painted Black Steel Liner



- Traditional Log Set
- Black Enameled Steel Liner



- Glass Media
- Black Enameled Steel Liner



- Driftwood Log Set
- Black Enameled Steel Liner



- River Rock Set w/Twigs
- Black Enameled Steel Liner













Birch Log Set

Ledgestone Liner



- Traditional Log Set
- Herringbone Liner Umber



- Birch Log Set
- Herringbone Liner Sandstone



- Traditional Log Set
- Rustic Brick Liner



- Birch Log Set
- Rustic Brick Liner



- Traditional Log Set
- Painted Steel Liner



- Birch Log Set
- Painted Steel Liner











# Aesthetic Features U37 & U44

**Rustic Brick Liner** 



**Painted Steel Liner** 



Reflective Liners - TWO OPTIONS







**Traditional Log Set** 



Birch Log Set



**Driftwood Log Set** 



**Ledgestone Liner** 



Herringbone Liner - SANDSTONE





River Rock Set w/Twigs



Glass Media





# Specifications

	U30   U30 S   U30 T		U50   U50 S   U50 T			U70   U70 S   U70 T			U37			U44			
BTU Max. Input	22,500 BTUs			38,000 BTUs			52,500 BTUs			47,000 BTUs			63,000 BTUs		
P4 Efficiency	65.9% 65.9% U30 T			68.5% 68.5% U50 T			59.2% 59.2% U70 T			36.6% 46.6% <sup>†</sup>			37.6% 47.6% <sup>†</sup>		
Turn Down	Up to 33%			Up to 33%			Up to 33%			Up to 33%			Up to 33%		
Valve Configuration	IPI			IPI			IPI			IPI			IPI		
Venting	6 5/8"			8"			8"			8" or 11"			8" or 11"		
Flex Venting	Up to 40'			Up to 40'			Up to 40'			N/A			N/A		
Average Weight (Including liner and media)	255 lbs			355 lbs			500 lbs			400 lbs			489 lbs		
Viewing Area	1042 in² 1,440 in² U30 T			1,390 in <sup>2</sup> 1,920 in <sup>2</sup> U50 T			1,737 in <sup>2</sup> 2,400 in <sup>2</sup> U70 T			1,112 in <sup>2</sup>			1,586 in <sup>2</sup>		
Glass Dimensions	Н	W	D	Н	W	D	Н	W	D	HEIGHT		WIDTH	HEIGHT	-	WIDTH
Safety Screen replaces outer glass on screened units	19 <sup>3</sup> / <sub>4</sub> " 26 <sup>3</sup> / <sub>8</sub> " U30T	30"	15"	19¾" 26¾" U50 T	50"	15"	19¾" 26¾" U70 T	70"	15"	305/16"	ı	35¾16"	365/16	1	423/16"
	HEIGHT	WIDTH	DEPTH	HEIGHT	WIDTH	DEPTH	HEIGHT	WIDTH	DEPTH	HEIGHT	WIDTH	DEPTH	HEIGHT	WIDTH	DEPTH
Unit Dimensions	40" 465/8" U30T	30¾"	21"	47" 535/8" U50T	50¾"	21"	47" 535⁄8" U70⊺	70¾"	21"	441/2"	461⁄4"	241/4"	50½"	53½"	27½"

<sup>\*</sup>See owner's manual for detailed fireplace specifications.

## U30/U50/U70

### U37/U44

### **DESIGN FEATURES**

- Left/Right Corner Installation Kits Not applicable with screened units
- Single Sided Installation Kit Not applicable with screened units
- Top Firebox Lighting
- Ventilated Chase Design
- 3D Stainless Steel Burner
- Cool Surface System
- Power Vent Compatible (Approved for Duravent CVS 5"/3")
- Optional Bezels (Black Glass, Antique Rust)
- Optional Chase Comfort Kit
- Floating Installation Compatible (U30)

### **FIREBOX MEDIA**

- Driftwood Log Set
- Traditional Split Log Set
- River Rock Set w/Twigs
- Adjustable Color LED Lighting
- Glass Media
- Vermiculite
- Bezel w/Glass or Vermiculite
- Shale

### **LINER OPTIONS**

- Painted Steel Liner (Included)
- Fluted Liner
- Infinity Glass Liner Black

### **DESIGN FEATURES**

- Clean Face Design
- IPI Pilot System
- Compatible with NG & LP
- Top Firebox Lighting
- ClearView Safety Screen
- Stainless Steel Burner
- Cool Surface System
- Power Vent Compatible
- Optional Chase Comfort Kit

### **OPTIONAL FACE**

■ Forgeworks Face

### FIREBOX MEDIA

- Driftwood Log Set
- Birch Log Set
- Traditional Split Log Set
- River Rock Set w/Twigs
- Glass Media
- Shale

### **LINER OPTIONS**

- Painted Steel Liner (Included)
- Rustic Brick Liner
- Ledgestone Liner
- Herringbone (Sandstone) Liner
- Herringbone (Umber) Liner
- Black Enameled Steel Liner
- Black Glass Liner

### **COMPATIBLE WITH MOST FINISHES**

The low heat nature of Urbana fireplaces allow you to use a large variety of combustible finishes during framing. Here are some examples.















Wood





Marble

63

**Imitation Stone** 

Wallpaper

Drywall

Shiplap

Tile

Fabric

<sup>†</sup> Based on in-house testing using an 8" vent

# COOL SURFACE SYSTEM

The Cool Surface System allows the fireplaces rising heat to move safety up the chase without creating excessive surface temperatures that can damage HDTV's or other wall mounted valuables.

Rising heat is channeled safely past valuable wall mounted items such as a TV


Rising heat is evenly vented forward into the living space above the chase

Heat radiates forward from the fireplace window

# **COMFORT KIT**

Our available Comfort Kit is an installation option that allows excess rising heat to be channeled outside through an exterior wall behind the fireplace.

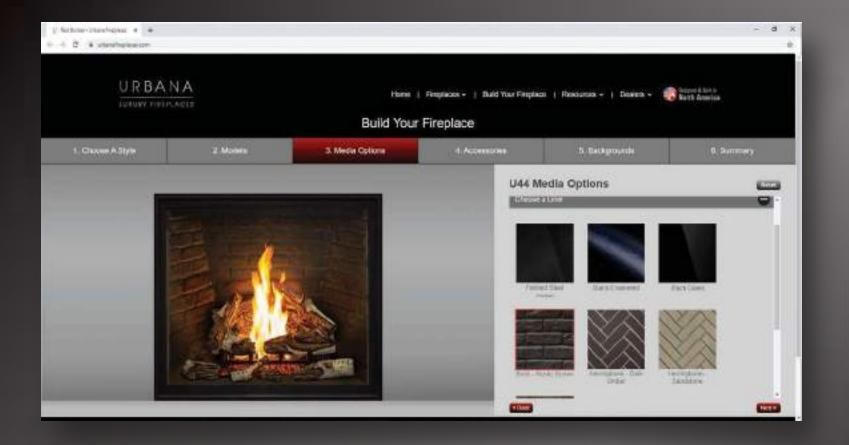
This setup allows you and your loved ones to enjoy a beautiful flame at comfortable temperatures.



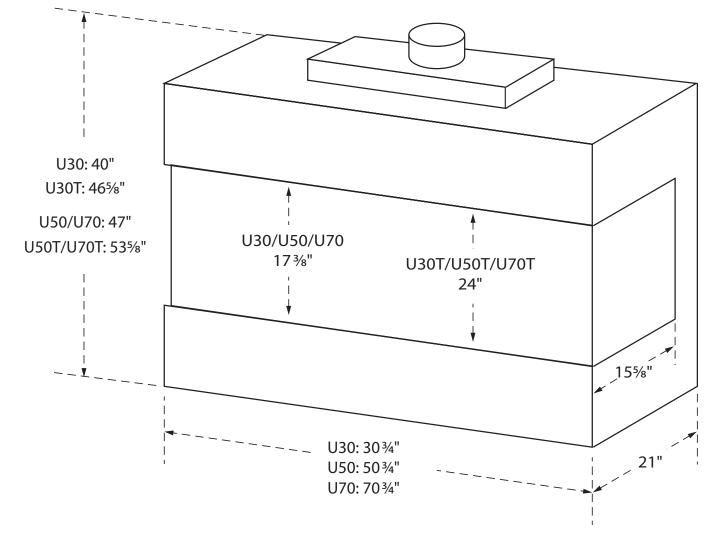
# BUILD YOUR FIREPLACE

Find the ideal combination of logs and liners with the Urbana Fireplace Builder. This tool includes the ability for customers to receive a PDF of their fireplace as well as provide a list of authorized dealers in their area.

Visit urbanafireplaces.com/fireplace-builder to build your dream fireplace today

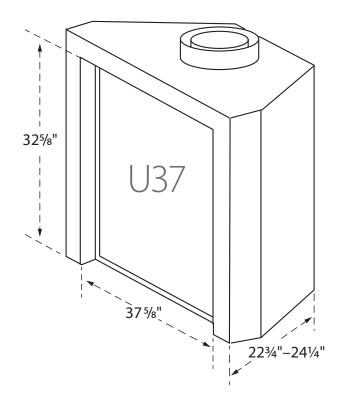


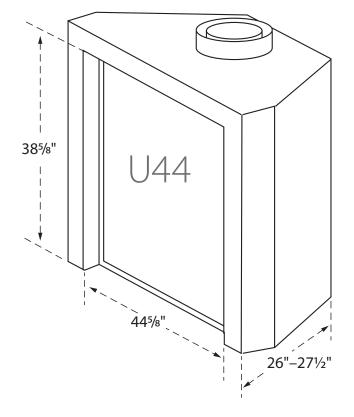
# U30/U50/U70 DIMENSIONS



Note: U30/U50/U70 dimensions also apply to screened editions.

# U37/U44 DIMENSIONS







# Full Install Details Available online

Venting, Clearances, Install guides and more are available on our website. Please scan the above QR code for these guides and more detailed information.



# urbanafireplaces.com















